Sys*Stim® 240 Specifications

		• 1	•	•	
General	\ ↑	1ecit	169	t10	nc+
Circia	\cup		.ica	LLIO.	110+

Input: 100-240VAC , 50/60 Hz
External Fuse: 1.0 A, 250 V, GDC/S506

5 X 20 mm, Time Delay 2 X T1.0, AL250V

ETL and C-ETL Listed: Model ME 240 (9801427)

) computer techniques

Classification: Protective Class I Equipment and Internally Powered Equipment

Type BF Equipment

Enclosed equipment without protection against ingress of water. Equipment not suitable for use in the presence of a flammable

anesthetic mixture with air or with nitrogen oxide.

Certification The Sys*Stim 240 complies with the light-emitting and laser product

performance standards set forth in the Code of Federal Regulations, Title

21 (Food and Drugs), Parts 1040.10 and 1040.11.

US Patent: D593684

Weight: 4.5 pounds (5.5 pounds with battery)

Dimensions: 13" (L) x 8" (W) x 8" (H)

Temperature

Operating: 50°F to 104°F Nonoperating: -40°F to 167°F

Humidity:

Operating: 30% to 75% Relative Humidity at 104°F
Non-Operating: 5% to 95% Relative Humidity, non-condensing

Treatment Time: 1-60 minutes

Optional Battery: Rechargeable Smart Lithium Ion Battery Pack rated at 10.8Vand 4.8Ah

Waveform Specifications:



Interferential (IFC, 4-Pole)

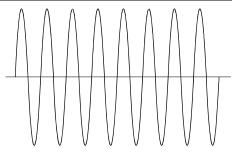


Figure 1—Interferential Waveform

Waveform Type: Sinewave Polarity: None

Current: $0-100 \text{ mA peak}, 500\Omega \text{ load}$ Carrier frequency: 2500, 4000 or 5000 Hz

Interference frequency 0-250 Hz

Frequency Modulation: Low set: 0-250 Hz High set: 0-250 Hz

Preset Frequency Sweeps: 1-15 Hz, 80-150 Hz, 1-150 Hz

Amplitude Modulation: 10%, 40% and 100%

Type: CC or CV

Available Channels: Channels 1 & 2

Premodulated (IFC, 2-Pole)

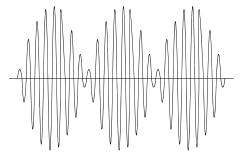


Figure 2—Premodulated Waveform

Waveform Type: Amplitude modulated sine wave

Polarity: None

Current: 0-100 mA peak, 500Ω load Carrier frequency: 2500, 4000 or 5000 Hz

Interference frequency: 1-250 Hz

Frequency Modulation: Low set: 1-250 Hz High set: 1-250 Hz

Preset Frequency Sweeps:

Amplitude Modulation:

Surge: On (s)/Off (s) 5/5, 4/12, 10/10, 10/20, 10/30,

10/50, Manual: 1-240/1-240 Recip: Ch1 (s)/Ch2 (s) 5/5, 4/12, 10/10, 10/20, 10/30,

10/50, Manual: 1-240/1-240

1-15 Hz, 80-150 Hz, 1-150 Hz

0.5, 1, 2 or 5 seconds Ramp:

CC or CV Type: Available Channels: ΑII



Medium Frequency (Russian)

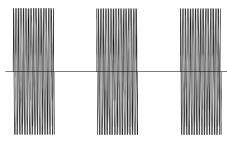


Figure 3-Med. Freq. Waveform

Waveform Type: Burst modulated sine wave

Polarity: None

0-100 mA peak, 500Ω load Current:

Frequency: 2500 Hz

10, 20, 30, 40 and 50 Duty Cycle (%):

20-100 bps **Burst Frequency:**

Amplitude Modulation:

Recip: Ch1 (s)/Ch2 (s)

Surge: On (s)/Off (s) 5/5, 4/12, 10/10, 10/20, 10/30,

> 10/50, Manual: 1-240/1-240 5/5, 4/12, 10/10, 10/20, 10/30,

10/50, Manual: 1-240/1-240

Ramp: 0.5, 1, 2 or 5 seconds

CC or CV Type: Available Channels: ΑII



Biphasic

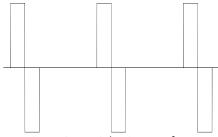


Figure 9.4—Biphasic Waveform

Waveform Type: Amplitude modulated sine wave

Polarity:

Current: 0-100 mA peak, 500Ω load

Frequency: 1-200 pps **Phase Duration** 20-400 μs

Amplitude Modulation:

Ramp:

Surge: On (s)/Off (s) 5/5, 4/12, 10/10, 10/20, 10/30,

10/50, Manual: 1-240/1-240 Recip: Ch1 (s)/Ch2 (s) 5/5, 4/12, 10/10, 10/20, 10/30,

10/50, Manual: 1-240/1-240

0.5, 1, 2 or 5 seconds

CC or CV

Type: Available Channels: ΑII



High Volt

Figure 5— High Volt Waveform

Waveform Type:

Monophasic twin peak Polarity: Positive, negative or both Voltage: 0 to 500 V peak, 500Ω load)

Phase Duration: ~15 µs 10-120 pps Frequency:

Frequency Modulation: 1-10, 80-120, 1-120 pps

Amplitude Modulation:

Surge: On (s)/Off (s) 5/5, 4/12, 10/10, 10/20, 10/30,

10/50, Manual: 1-240/1-240

Monophasic or Biphasic square

Recip: Ch1 (s)/Ch2 (s) 5/5, 4/12, 10/10, 10/20, 10/30, 10/50, Manual: 1-240/1-240

0.5, 1, 2 or 5 seconds Ramp:

Type: CV Available Channels: ΑII



Microcurrent

Figure 6—Microcurrent Waveform

Waveform Type:

Polarity: Positive, negative or both 0-1,000 μA peak, 500Ω load Current:

Phase Duration: 1-1,000 ms Frequency: 0.5-500 pps

CC Type: Available Channels: ΑII



TENS, Symmetrical Biphasic

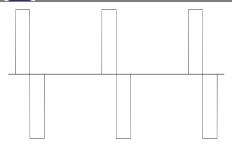


Figure 7—TENS Sym. Waveform

Waveform Type: Biphasic square

Polarity: None

0-80 mA peak, 500Ω load Current:

Phase Duration: 20-1,000 μs Frequency: 1-250 pps Frequency Modulation: 0-250 pps

40, 60, 80, and 100% Amplitude Modulation:

Burst frequency: 0-30 bps Type: CC or CV Available Channels: ΑII

44

TENS, Asymmetrical Biphasic

Waveform Type: Asymmetrical biphasic

Polarity: None

Current: $0-110 \text{ mA peak}, 500\Omega \text{ load}$

Phase Duration: $20\text{-}1,000 \, \mu s$ Frequency: $1\text{-}250 \, pps$ Frequency Modulation: $0\text{-}250 \, pps$

Amplitude Modulation: 40, 60, 80, and 100%

Burst frequency: 0-30 bps
Type: CC or CV

Available Channels: All



DC Low Amplitude

Figure 8—TENS Asym. Waveform

Waveform Type: Continuous DC

Polarity: Positive or Negative Current: $0-4 \text{ mA DC}, 500\Omega \text{ load}$

Amplitude Modulation:

Surge: On (s)/Off (s) 5/5, 4/12, 10/10, 10/20, 10/30,

10/50, Manual: 1-240/1-240

Recip: Ch1 (s)/Ch2 (s) 5/5, 4/12, 10/10, 10/20, 10/30,

10/50, Manual: 1-240/1-240

Polarity Reversal: If "On" then at 50% of the

treatment time the polarity will

reverse.

Type: CC Available Channels: All

Optional Laser Performance:

Output power: Dependent on Applicator (automatically sensed)

Laser diode applicator 80 mW at 785nm
Optional: cluster 500 mW at 660/950nm

applicator

Delivered energy: 0.01 to 99.99 Joules
Operation modes: Continuous and Pulsed

Pulse mode:

Pulse width:

 $\begin{array}{ccc} \text{Laser} & & 100 \ \mu \text{s nominal} \\ \text{Cluster} & & 50\% \ \text{duty cycle} \end{array}$

Pulse frequency:

A) Continuous

B) 10 Hz, 25 Hz, 50 Hz, 100 Hz, 250 Hz, 500 Hz, 1 kHz, 2.5 kHz, 5 kHz (Pulses

per Second)

C) Sweep from 10 to 5 kHz (inc continuous) in 10 seconds (1 second at each

step)

Timer 0 to 99 minutes 59 seconds, 1 second increments (decrementing).

Audible signal and output termination at time expiration

Optional Applicator Specifications:



Laser Applicator

Lasing device: Sanyo Single AlGaAs Diode (Class 3B laser device)

Wavelength: $785 \text{ nm} \pm 10 \text{ nm}$ Power: $80 \text{ mW} \pm 10 \text{ mW}$

Treatment area illumination: Three Blue LED's (470 nm, visible through eyewear protection that

attenuates Infrared/Near Infrared)

Output activation: Capacitance Switch on Laser Applicator handle

NOHD Nominal Ocular Hazard Distance is less than 35 cm.

MPE (skin only) ~ 3.3 MPE, less than maximum allowable of 5 MPE

Beam spot Elliptical beam spot 2.8 mm x 1.1 mm (elliptical beam area of = 9.2 mm²)

at the aperture.

Divergence Elliptical Beam divergence 18 degrees and 7 degrees

Eye protection Uvex glasses with a minimum of 80% attenuation in the wavelength

range of 780 nm to 860 nm. The Uvex glasses supplied with the unit

meet these requirements.



Cluster Applicator

SLD Twelve 950 nm Super luminescent Diodes
LED Seven 660 nm Light Emitting Diodes

Total Power 500 mW ± 50 mW

Treatment area illumination The 660 nm LED's are visible and illuminate treatment area

Output activation Capacitance Switch on Cluster Applicator handle

Eye protection Uvex glasses with a minimum of 80% attenuation in the wavelength

range of 780 nm to 1200 nm. The Uvex glasses supplied with the unit

meet these requirements.

